

SPECIFICATIONS

WF182BD03/04/07/08 7" die cast, paper cone mid/woofers, 4/8 ohm



The 7" transducers WF182BD03/07 (4 ohm) and WF182BD04/08 (8 ohm) were designed as high performance bass and midrange units for monitors and high-end hi-fi speakers. They offer outstanding deep bass performance and dynamic and detailed midrange.

FEATURES

- Balanced Drive motor structure for optimal drive force symmetry resulting in largely reduced even order harmonic distortion
- Copper cap on center pole to reduce voice coil inductance and to minimize variations in voice coil inductance as a function of voice coil position
- Black coated semi-air-dried paper cone
- · Rigid die cast alu chassis with extensive venting for lower air flow speed reducing audible distortion
- Vented voice coil former for reduced distortion and compression
- · Vented center pole with dual flares for reduced noise level at large cone excursions
- Heavy-duty black fiber glass voice coil former to reduce mechanical losses resulting in better dynamic performance and low-level details
- Large motor with 1½" voice coil diameter for better control and power handling
- · Built-in alu field-stabilizing ring for reduced distortion at high levels
- · Low-loss suspension (high Qm) for better reproduction of details and dynamics
- · Black motor parts for better heat transfer to the surrounding air
- Conex spider for better durability under extreme conditions
- Gold plated terminals to ensure long-term trouble free connection





NOMINAL SPECIFICATIONS

Notes	Parameter	WF182BD03 WF182BD07		WF182BD04 WF182BD08		11
		Before	After	Before	After	Unit
		burn-in	burn-in	burn-in	burn-in	
	Nominal size	7	7	7		[inch.]
	Nominal impedance	4		8	8	
	Recommended max. upper frequency limit	2.5 2.5		.5	[kHz]	
1	Sensitivity, 2.83V/1m (average SPL in range 200 - 1,000 Hz)	91		88		[dB]
2	Power handling, short term, IEC 268-5, no additional filtering					[W]
2	Power handling, long term, IEC 268-5, no additional filtering					[W]
2	Power handling, continuous, IEC 268-5, no additional filtering	80		80		[W]
	Effective radiating area, Sd	131		131		[cm ²]
3, 6	Resonance frequency (free air, no baffle), F _S	39	33.8	40	33.4	[Hz]
	Moving mass, incl. air (free air, no baffle), M _{ms}	16.7		16.1		[g]
3	Force factor, Bxl	6.75		8.5		[N/A]
3, 6	Suspension compliance, Cms	1.0	1.33	1.0	1.33	[mm/N]
3, 6	Equivalent air volume, Vas	24.4	32.4	24.4	32.4	[lit.]
3, 6	Mechanical resistance, R _{ms}	0.37	0.43	0.37	0.43	[Ns/m]
3, 6	Mechanical Q, Q _{ms}	11	8.2	10.9	8.1	[-]
3, 6	Electrical Q, Qes	0.30	0.26	0.35	0.30	[-]
3, 6	Total Q, Qts	0.29	0.25	0.34	0.29	[-]
4	Voice coil resistance, RDC	3.3		6.3		[ohm]
5	Voice coil inductance, Le (measured at 10 kHz)	0.088		0.14		[mH]
	Voice coil inside diameter	39		39		[mm]
	Voice coil winding height	16		16		[mm]
	Air gap height	5		5		[mm]
	Magnet weight	885		885		[g]
	Total unit net weight excl. packaging	2.3		2.3		[kg]
3, 5	K _{rm}	33		54		[mohm]
3, 5	E _{rm}	0.42		0.40		[-]
3, 5	K _{xm}	157		347		[mH]
3, 5	Exm	0.19		0.14		[-]

Note 1 Measured in infinite baffle.

Note 2 Tested in free air (no cabinet).

Note 3 Measured using a semi-constant current source, nominal level 2 mA.

Note 4 Measured at 20 deg. C

Note 5 It is generally a rough simplification to assume that loudspeaker transducer voice coils exhibit the characteristics of an inductor. Instead it is a far more accurate approach to use the more advanced model often referred to as the "Wright empirical model", also used in LEAP-4 as the TSL model (www.linears.com), involving parameters K_{rm}, E_{rm}, K_{xm}, and E_{xm}. This more accurate transducer model is described in a technical paper here at our web site.

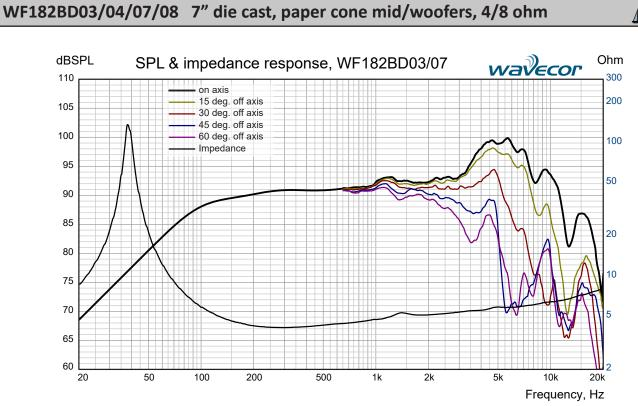
Note 6 After burn-in specifications are measured 12 hours after exiting the transducer by a 20 Hz sine wave for 2 hours at level 10/14.1 V_{RMS} (4/8 ohm version). The unit is not burned in before shipping.

Specifications are subject to change without any further notice. Copyright © 2010-2022 by Wavecor Ltd., China. All rights reserved.

Wavecor® is a registered trademark of Wavecor Ltd. For more information please visit www.Wavecor.com

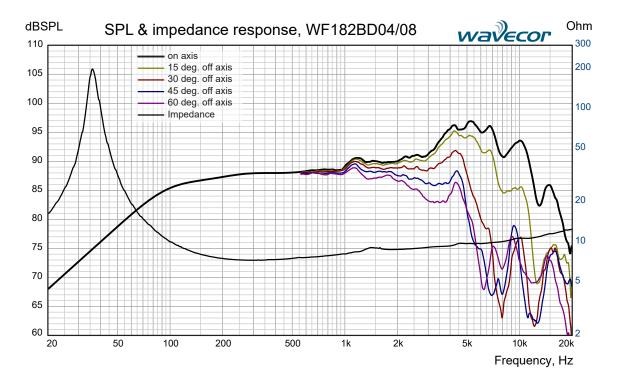


SPECIFICATIONS



Measuring conditions, SPL
Driver mounting: Flush in infinite
baffle, back side open (no cabinet)
Microphone distance: 1.0 m
Input level: 2.83 V_{RMS}
Smoothing: 1/6 oct.

Measuring conditions, impedance Driver mounting: Free air, no baffle, back side open (no cabinet) Input signal: Semi-current-drive, nominal current 2 mA Smoothing: None



Specifications are subject to change without any further notice. Copyright © 2010-2022 by Wavecor Ltd., China. All rights reserved. Wavecor® is a registered trademark of Wavecor Ltd.

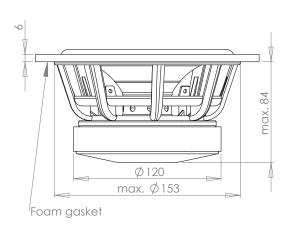
For more information please visit www.Wavecor.com

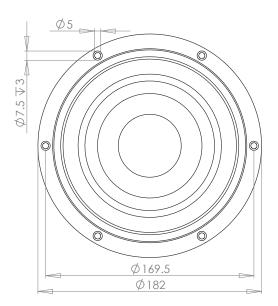
SPECIFICATIONS

WF182BD03/04/07/08 7" die cast, paper cone mid/woofers, 4/8 ohm

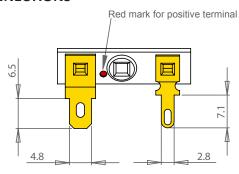


OUTLINE DRAWING (round version) (nominal dimensions, mm)





CONNECTIONS



Thickness, both terminals: 0.5 mm Terminal plating: Gold

PACKAGING AND ORDERING INFORMATION

Part no. WF182BD03-01	4 ohm version, round, individual packaging (one piece per box)			
Part no. WF182BD03-02	4 ohm version, round, bulk packaging			
Part no. WF182BD04-01	8 ohm version, round, individual packaging (one piece per box)			
Part no. WF182BD04-02	8 ohm version, round, bulk packaging			
Part no. WF182BD07-01	4 ohm version, truncated, individual packaging (one piece per box)			
Part no. WF182BD07-02	4 ohm version, truncated, bulk packaging			
Part no. WF182BD08-01	8 ohm version, truncated, individual packaging (one piece per box)			
Part no. WF182BD08-02	8 ohm version, truncated, bulk packaging			

Latest update: August 9, 2022