SPECIFICATIONS



SW070WA01/02 23/4" neodymium, alu-cone subwoofers, 4/8 ohm

The 2¾" transducers SW070WA01 (4 ohm) and SW070WA02 (8 ohm) were designed especially for high quality multimedia and lifestyle speakers, where space otherwise usually does not allow for "real bass". Ideal for combining with the Wavecor FR070WA 2¾" fullranges or any good tweeter.

FEATURES

- True subwoofer design for vented or sealed enclosures
- Dual neodymium magnet structure for high efficiency and almost ideal magnetically shielding
- · Black anodized alu cone for better heat transfer
- Vented polymer chassis for lower air flow speed reducing audible distortion
- Vented voice coil former and magnet center pole for reduced distortion and compression
- Heavy-duty black fiber glass voice coil bobbin to reduce mechanical losses resulting in better dynamic performance and low-level details
- Large motor with 26 mm voice coil diameter for better control and power handling
- Low-loss suspension (high Qm) for better reproduction of details and dynamics
- Black motor parts for better heat transfer to the surrounding air
- Conex spider for better durability under extreme conditions
- Gold plated terminals to ensure long-term trouble free connection



NOMINAL SPECIFICATIONS

		SW070WA01		SW070WA02		
Notes	Parameter	Before	After	Before	After	Unit
		burn-in	burn-in	burn-in	burn-in	
	Nominal size	2	3/4	2¾		[inch.]
	Nominal impedance	4 8		3	[ohm]	
	Recommended max. upper frequency limit	4	4	4		[kHz]
1	Sensitivity, 2.83V/1m (average SPL in range 400 - 1,000 Hz)	84.5 81		1	[dB]	
2	Power handling, short term, IEC 268-5, no additional filtering					[W]
2	Power handling, long term, IEC 268-5, no additional filtering					[W]
2	Power handling, continuous, IEC 268-5, no additional filtering	15		15		[W]
	Effective radiating area, Sd	2	2	2	2	[cm²]
3, 6	Resonance frequency (free air, no baffle), F _S	84	73	87	76	[Hz]
	Moving mass, incl. air (free air, no baffle), Mms	3.65		3.4		[g]
3	Force factor, Bxl	3.85		4.75		[N/A]
3, 6	Suspension compliance, C _{ms}	0.98	1.3	0.98	1.3	[mm/N]
3, 6	Equivalent air volume, Vas	0.68	0.89	0.68	0.89	[lit.]
	Mechanical resistance, R _{ms}	0.30	0.28	0.30	0.28	[Ns/m]
3, 6	Mechanical Q, Qms	6.4	5.9	6.2	5.7	[-]
3, 6	Electrical Q, Qes	0.42	0.36	0.53	0.46	[-]
3, 6	Total Q, Qts	0.39	0.34	0.49	0.42	[-]
4	Voice coil resistance, RDC	3.2		6	6.4	
5	Voice coil inductance, Le (measured at 10 kHz)	0.16 26 9		0.28		[mH]
	Voice coil inside diameter			2	6	[mm]
	Voice coil winding height			9		[mm]
	Air gap height	4	1	4	1	[mm]
	Magnet weight (dual neodymium)	35 + 8		35 + 8		[g]
	Total unit net weight excl. packaging	0.16		0.16		[kg]
3, 5	K _{rm}	0.055		0.069		[mohm]
3, 5	Erm	1.02		1.04		[-]
3, 5	K _{xm}	4.0		7.8		[mH]
3, 5	E _{xm}	0.68		0.67		[-]

Note 1 Measured in infinite baffle.

Note 6 After burn-in specifications are measured 12 hours after exiting the transducer by a 20 Hz sine wave for 2 hours at level 6.3/8.9 V_{RMS} (4/8 ohm version). The unit is not burned in before shipping.

Specifications are subject to change without any further notice. Copyright© by Wavecor Ltd., China. All rights reserved.

Wavecor® is a registered trademark of Wavecor Ltd.

For more information please visit www.Wavecor.com

Note 2 Tested in free air (no cabinet).

Note 3 Measured using a semi-constant current source, nominal level 2 mA.

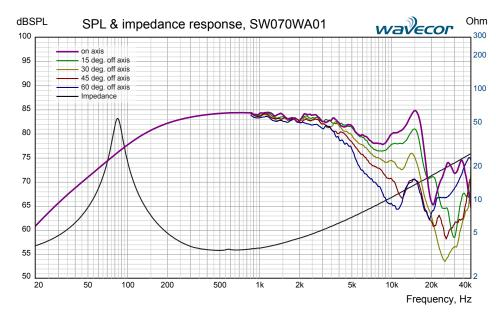
Note 4 Measured at 20 deg. C

Note 5 It is generally a rough simplification to assume that loudspeaker transducer voice coils exhibit the characteristics of an inductor. Instead it is a far more accurate approach to use the more advanced model often referred to as the "Wright empirical model", also used in LEAP-4 as the TSL model (www.linearx.com), involving parameters K_{TM}, E_{TM}, K_{XM}, and E_{XM}. This more accurate transducer model is described in a technical paper here at our web site.



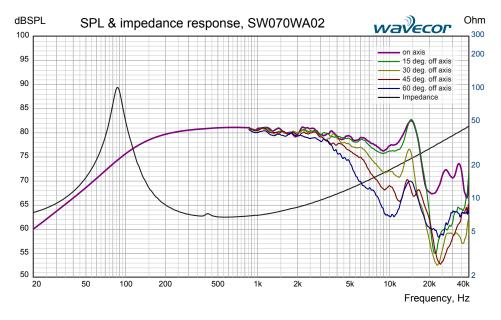


SW070WA01/02 23/4" neodymium, alu-cone subwoofers, 4/8 ohm



Measuring conditions, SPL
Driver mounting: Flush in infinite
baffle, back side open (no cabinet)
Microphone distance: 1.0 m
Input level: 2.83 V_{RMS}
Smoothing: 1/6 oct.

Measuring conditions, impedance
Driver mounting: Free air, no baffle,
back side open (no cabinet)
Input signal: Semi-current-drive,
nominal current 2 mA
Smoothing: None



Measuring conditions, SPL
Driver mounting: Flush in infinite
baffle, back side open (no cabinet)
Microphone distance: 1.0 m
Input level: 2.83 V_{RMS}
Smoothing: 1/6 oct.

Measuring conditions, impedance
Driver mounting: Free air, no baffle,
back side open (no cabinet)
Input signal: Semi-current-drive,
nominal current 2 mA
Smoothing: None

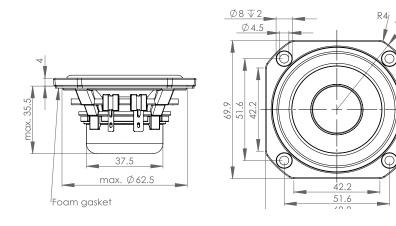


SW070WA01/02 2¾" neodymium, alu-cone subwoofers, 4/8 ohm

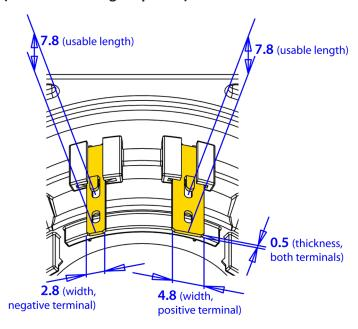
OUTLINE DRAWING

(manning) dimensions man

Dimensions in mm



CONNECTIONS (both terminals gold plated)



PACKAGING AND ORDERING INFORMATION

Part no. SW070WA01-01	4 ohm version, packaged in pairs (two pieces per box)
Part no. SW070WA01-02	4 ohm version, bulk packaging
Part no. SW070WA02-01	8 ohm version, packaged in pairs (two pieces per box)
Part no. SW070WA02-02	8 ohm version, bulk packaging

Latest update: Mar. 1, 2024